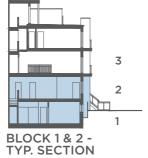


THE PATIO TOWNS THE ESPLANADE - B

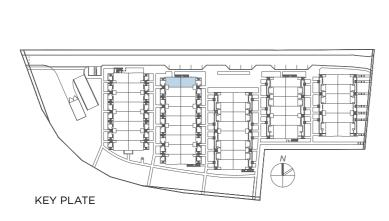
TWO BEDROOM 1,285 SQ. FT.

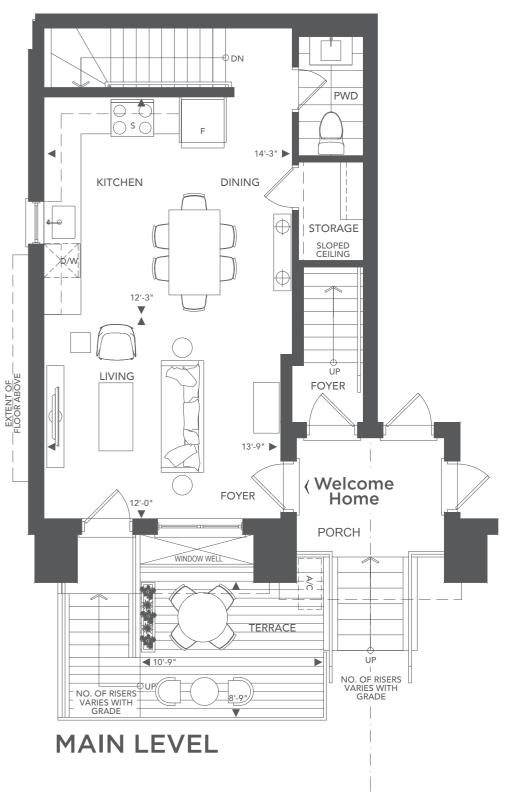
INCLUDES 1,116 SQ. FT. OF INDOOR LIVING SPACE PLUS 169 SQ. FT. OF OUTDOOR LIVING SPACE





FRONT





Materials, specifications and floor plans are subject to change without notice. All floor plans are approximate dimensions. Actual usable space may vary from the stated floor area. Balconies and layouts are determined by the block your unit is in. Please consult with your sales representative. All renderings are artist's concept. E. & O.E.