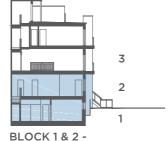


THE PATIO TOWNS THE PIAZZA - A

TWO BEDROOM 1,238 SQ. FT.

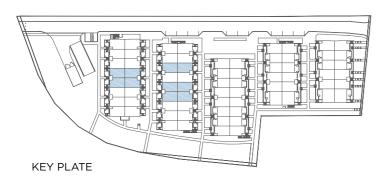
INCLUDES 1,061 SQ. FT. OF INDOOR LIVING SPACE PLUS 177 SQ. FT. OF OUTDOOR LIVING SPACE

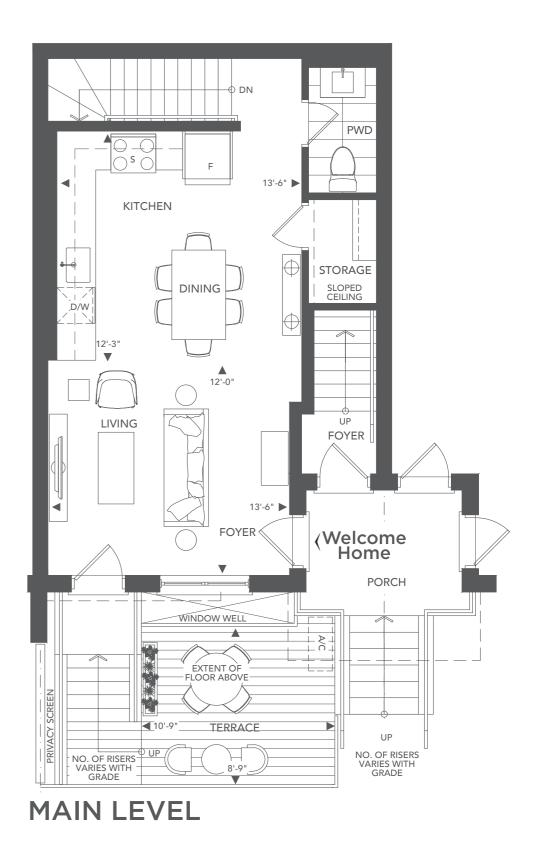




FRONT ELEVATION

BLOCK 1 & 2 -TYP. SECTION





Materials, specifications and floor plans are subject to change without notice. All floor plans are approximate dimensions. Actual usable space may vary from the stated floor area. Balconies and layouts are determined by the block your unit is in. Please consult with your sales representative. All renderings are artist's concept. E. & O.E.